CHILDREN AGED 5-11 YRS



INTHIS PACK

The MAD Museum

Henley Street, Stratford upon Avon, Warwickshire.

CV37 6PT

Tel: 01926 865839

Email: bookings@themadmuseum.co.uk Website: www.themadmuseum.co.uk

THE MAD MUSEUM

Brief introduction and general museum detail

1

PRICES AND TIMES

- Discounts, pre-visits & times

6 7

- Joint tickets with other attractions

ADDITIONAL SERVICES

Exclusively provided to groups.

- Teachers Resources

11

10

12

- Drawing & Camera Sessions

- Cam Automata Kits 14

- Linkages Kits

15

BOOKING TRIPS

Pricing summary and how to

17

HELPFUL INFORMATION

· FAQs		
CENTI	0250056	

- Accessibility

- Parking

- Link to our Risk Assessment

22

19

20

THE MAD MUSEUM



ART. DESIGN. PHYSICS. ENGINEERING. MATHS

MARVEL, INTERACT & EXPLORE AT THE UK'S ONLY MECHANICAL ART VENUE

GENERAL INFORMATION

WHAT IS THE MAD MUSEUM?

The Mechanical Art & Design Museum, or 'MAD Museum' for short, first opened in 2012 and is the UK's only permanent venue for mechanical art.

There are around 70 pieces of mechanical art on display, specifically called Kinetic Art and Automata. Think Heath Robinson mixed with Wallace and Gromit and Scrapheap Challenge. These hands-on exhibits all display creative inventiveness, clever design and physics principles.

LOCATION

The MAD Museum, Henley Street, Stratford upon Avon, CV37 6PT

OPENING TIMES

Last entry 45mins before closing time

April - September

Weekdays 10:00am - 5:00pm Weekends/ Holidays 10:00am - 5:30pm

October - March

Weekdays 10:30am - 4:30pm Weekends/ Holidays 10:00am - 5:30pm

TICKET PRICES

Adult £7.80

Concession £6.30


Child aged 6-15yrs £5.20

Child aged 0-5yrs Free

Family (2 adults + 2 children) £22.00

Extra Child with Family ticket £3.50

PRICES & TIMES



ART. DESIGN. PHYSICS. ENGINEERING. MATHSMARVEL, INTERACT & EXPLORE AT THE UK'S ONLY MECHANICAL ART VENUE

AGE 6 | THE MAD MUSEUM

DISCOUNTED GROUP PRICES

Offered to groups of more than 10 learners.

Learners aged 5-11yrs (Year 1-6) £5.00 per head

Supervising Adults/ Teachers

1 free per 10 learners Extra Adult - £6.00 per head

This price gives you:

- Entry into The MAD Museum.
- Only one group at a time
- A brief introduction to The MAD Museum.
- Support from knowledgeable staff members.
- Free recce visit for 2 teachers.
- KS1/KS2 National Curriculum areas covered.
- A pre-completed risk assessment form.
- Electronic KS1 & KS2 activity packs.
- Discounted automata kits and marble kits.
- Free teacher resources.
- Drawing and camera sessions.



FREE RECCE TRIPS

Once you have booked a group visit to The MAD Museum, you are eligible for free tickets. Come and visit our museum prior to your group trip for a 'planning visit', please let us know and we will post you 2 complimentary tickets.



TIMES TO VISIT

*Warwickshire term time only.

April - September

10:00am - 5:00pm

October - March

10:30am - 4:30pm



Groups usually take up to 1 hour & 30 minutes to experience The MAD Museum.

All group visits must be pre-arranged. We only accept educational groups during weekdays in *Warwickshire term times and within museum opening hours.

The listed group discount rates, available times and additional services (e.g. activity packs) are not available during weekends, holiday periods, teacher training days or bank holidays.

* sometimes we extend our holiday times, please talk to a member of staff or check the website for more details.

JOINT TICKETS

VISIT BOTH THE MAD MUSEUM AND...



SHAKESPEARE'S SCHOOLROOM & GUILDHALL

OR

STRATFORD UPON AVON'S BUTTERFLY FARM



INTERESTED? GET IN TOUCH FOR MORE INFORMATION.



Entry into The MAD Museum and Shakespeare's Schoolroom & Guildhall -

Learners aged 7-11yrs

£11.20 per learner

Supervising adults

1 free per 10 learners £16.40 for additional adults



Entry into The MAD Museum and Stratford upon Avon's Butterfly Farm -

Learners aged 7-11yrs

£10.45 per learner

Supervising adults

1 free per 10 learners £11.35 for additional adults

Offered to groups of 10 learners +

A trip to Shakespeare's Schoolroom & Guildhall includes:

- Information provided by our informative guides
- Short Film by Michael Wood on the history of the Guildhall, which he calls "one of the most magical and important buildings in Britain"
- Lesson with a Tudor Schoolmaster
- Quill writing
- Dressing up in Tudor Master clothing
- Interpretation of medieval wall paintings,
 the Court of Record & Stratford's Guildhall.

LOCATION: Church St, Stratford-upon-

Avon, Warwickshire CV37 6HB

OPENING TIMES: 11:00am - 5:00pm **DISTANCE BETWEEN BOTH VENUES:**

4-minute walk, 0.2 miles

A trip to Stratford upon Avon's Butterfly Farm includes:

- An introduction to SBF in the Education Area
- Lockers for coats, bags and packed lunch storage
- Tour guide with expert knowledge
- Meet the Mini-Beast handling session
- Access to the wildflower garden

LOCATION: Swan's Nest Lane, Stratford upon Avon, Warwickshire CV37 7LS

OPENING TIMES: Apr-Sep 10:00am -

6:00pm, Nov- Feb 10:00am -5:00pm, Mar -

Oct 10:00 - 5:30pm

DISTANCE BETWEEN BOTH VENUES:

8-minute walk, 0.4 miles

ADDITIONAL SERVICES




















ART. DESIGN. PHYSICS. ENGINEERING. MATHS

MARVEL, INTERACT & EXPLORE AT THE UK'S ONLY MECHANICAL ART VENUE





- Complete our MAD Picture Quiz, which encourages children to thoroughly investigate our exhibits and makes sure they're fully engaged with everything they see.
- As part of completing our Feel the Force sheet, ask your pupils to split into teams and build their own marble runs using ur giant marble run wall. Encourage them to get hands on so they can answer the guestions on the sheet
- 🍪 Complete our Marble Run Fun sheet, which combines learning about forces with angles. You could use the second set of questions on this sheet to inspire an experiment back in the classroom, Using protractors to measure your angles, create simple marble run slopes from cardboard or card. Which angle helps your m ngles from 91° to 179°. Try out different angles on the marble run wall at The MAD Museum first,
- Complete our Get in Gear worksheet can you get your brain cogs whirring?
- Ask your pupils to draw their favourite machine at the museum. Later, they can write about why they liked it.





- 😵 You've seen gravity and air resistance in action at The MAD Museum now explore it further in the classroom Test how quickly a series of different objects fall to the floor. Here are some items you could use:

 - A feather or a lightweight sheet of paper
 - A tennis ball
 - A sheet of paper scrunched up into a ball of the same size
 - A toy soldier with a parachute

Count in seconds how long they take to reach the floor and use our 3D Shape Challenge bar chart sheet from our Before pack to record which object moves the fastest. Discuss why it moves the fastest

- Test your pupils' understanding of moving toys and the cam mechanism using page 1 of our Make a Moving Toy sheet. In it, they can draw their favourite toy from The MAD Museum and also label a basic automaton (moving toy).
- Move on to making a moving toy. Children can use the designs on page 2 of our Make a Moving Toy sheet for inspiration. or they can use them on their own toys





Jack Green from Park Hill Junior School



TEACHERS RESOURCES

Resources which provide Key Stage 1 and Key Stage 2 teachers with additional engaging lesson ideas, tips, interesting facts and resources.

These packs will help you make the most of your visit to The MAD Museum and support the curriculum for Maths, Science, Design Technology, Art and Design.

There is a **Before your visit** section, During your visit section and an After your visit section.

The Teachers resources work alongside the Activity packs (information on the next page about these packs).

Teachers Resources

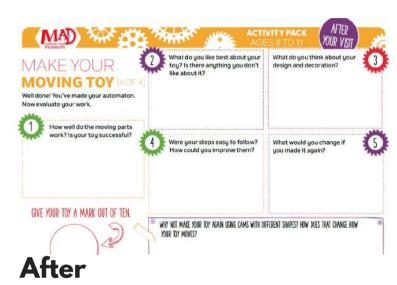
Free!

Once your booking is finalised, we will email you an electronic version of the relevant Teachers resource packs.

LEARNERS ACTIVITY PACK

Activity packs for learners to do while in the museum and after their visit.





During

WE PRINT

YOU PRINT

Engaging KS1 and KS2 packs for learners to complete during and after their visit to The MAD Museum. These packs consist of find-and-answer exhibit questions, a quiz, design challenges and drawing activities.

Either we can print and supply the packs on the day of your visit for 50p per pack OR we email you the electronic version for you to print and bring on the day of your visit, this is a free service. For both, we will provide clipboard and pencils for each pupil.

66

The kids found it so engaging and the activity packs were just right. Thanks again..

99

Danielle Marcroft, Year 2 Teacher. Ettington School





Make the most of your time in The MAD Museum with these suggested FREE activities.

DRAWING SESSIONS

The MAD Museum is packed full of creativeness and design ingenuity. From a design perspective, the exhibits themselves consist of different textures, colours, materials and complex designs. This is a great place to try out different ideas.

Please bring your own sketching utilities. No charcoal or paints.

COST: free but please give us prior warning so we can make arrangements.

CAMERA SESSIONS

As the only permanent mechanical museum in the United Kingdom you'll be sure to get some truly unique shots. Experiment with unusual compositions, lighting effects, contrasting colours and motion.

Bring your own camera, you are very welcome to bring additional accessories such as lighting and tripods.

COST: free but please give us prior warning so we can make arrangements.



EDUCATIONAL KITS





CAM AUTOMATA KITS

FOR BACK IN THE CLASSROOM

Teach your class about cogs, cams and wheels with this classroom activity.

Our Cam automata kits help children to explore the science of movement and are appropriate for children aged 5yrs +.

We recommend a museum visit to support this activity but it's not essential.

Cam Automata Kits - Each pupil will be given the wooden parts to construct a moving automata model. Comprehensive instructions are included.

One Cam Automata Kit with Support Materials

£4.00

You can either collect the automata kits from The MAD Museum for free or we can post the kits via Royal Mail (approx. £10) to your doorstep. Prebooking is essential.



What you get

Wooden Kits (decorative 'toppers' not included)

Duration

1 hour, can be split over 2

lessons

Subject focus

Design Technology, Engineering and Art

Appropriate for No. of kits available No limit

5vrs +

Support material

Instructions and teachers lesson plan. A video for teachers detailing how to make the kits. Teachers and Pupils worksheet.

EDUCATIONAL KITS





LINKAGES KITS

FOR BACK IN THE CLASSROOM

Linkages can help your pupils to learn about push and pull movements. Each kit contains the components for children to design and build their own object to bring to life.

We recommend a museum visit to support this activity but it's not essential.

Linkages Kits - Each pupil will be given the wooden parts to build their own object to animate. Comprehensive instructions are included.

One Linkages Kit with Support Materials

£4.00

You can either collect the linkages kits from The MAD Museum for free or we can post the kits via Royal Mail (approx. £10) to your doorstep. Prebooking is essential.



What you get

Wooden Kits (decorative 'toppers' not included)

Duration 1 hour, c

1 hour, can be split over 2

lessons

5vrs +

Subject focus

Design Technology,

Engineering and Art

Appropriate for

No. of kits available No limit

Support material

Instructions and teachers lesson plan. A video for teachers detailing how to make the kits. Teachers and Pupils worksheet. PAGE 15 | THE MAD MUSEUM


BOOKING TRIPS



















ART. DESIGN. PHYSICS. ENGINEERING. MATHS

MARVEL, INTERACT & EXPLORE AT THE UK'S ONLY MECHANICAL ART VENUE

AGE 17 | THE MAD MUSEUM

BOOKING TRIPS

Please get in touch to book your trip:

Email: bookings@themadmuseum.co.uk Tel: +44 (0)1926 865 839

When making a booking please have the following information to hand:

- Name of School/ Academy
- Location
- Name of organiser
- Email
- Date and Time you would like to visit
- Number and Age of Learners
- Whether you would like one of our Joint Tickets, if so, clarify which
- Number of Supervising Adults
- Whether you would like any of the additional services we offer

PRICING SUMMARY

ADM	IISS	ION:	LEAI	RNERS
------------	------	------	-------------	-------

The MAD Museum £5.00 per head

The MAD Museum + Shakespeare's Schoolroom & E11.20 per head

The MAD Museum + The Butterfly Farm £10.45 per head

ADMISSION: SUPERVISING ADULTS/ TEACHERS

The MAD Museum 1 free per 10 learners

Additional adults at The MAD Museum £6.00 per head

Additional adults at THE MAD MUSEUM + £16.40 (1 free adult per 10 learners)
Shakespeare's Schoolroom & Guildhall

Additional adults at The MAD Museum + The £11.35 (1 free per 10 learners)
Butterfly Farm

ADDITIONAL SERVICES

Teachers resources - before, during & after packs Free - electronic

Activity packs £0.50p per pack or free

Drawing and Camera sessions Free

Automata kits and Linkages kits £4.00 per kit (free collection or standard Royal Mail postage)

HELPFUL INFORMATION



















ART. DESIGN. PHYSICS. ENGINEERING. MATHS

MARVEL, INTERACT & EXPLORE AT THE UK'S ONLY MECHANICAL ART VENUE

FREQUENTLY ASKED QUESTIONS

How long do visits to the museum usually take?

Trips usually last up to 1 hour and 30 minutes.

Can you take photos and is filming allowed?

Yes, you can take as many photos and videos as you wish.

Do you have toilet facilities and baby changing facilities? The museum does have toilets. We also have baby changing facilities in the museum's disabled toilet.

Is there somewhere to leave coats and bags?

When your group arrives, we will store away everyone's coats and bags. Teachers are welcome to put their belongings in our locked kitchen.

Do you have wheelchair access?

We have wheelchair access throughout the museum. Find out more on page 20.

Does The MAD Museum cater for special needs?

Our members of staff are experienced in caring for a broad spectrum of abilities. Find out more on page 19.

Can we eat in the museum?

I'm afraid no food or drink is permitted in the museum. We don't have any in-house facilities but the museum is based right in the heart of the town, so there are plenty of places to eat and drink close by. Weather permitting(!), it's a 5-minute walk from The MAD Museum to a nice picnic area next to the River Avon and the Royal Shakespeare Company.



The MAD Museum is multi-sensory and handson. We encourage our visitors to press buttons and interact with tactile objects. Within this venue are a wide variety of sounds, lights, movements and colours on display. These all work together to provide an exciting, multisensory experience.

The museum also helps with the development of social communication, cognitive skills and visual memory.

We installed MAD Marbles, which is essentially a giant wall on which we ask people to construct their own marble runs using inspiration from around the museum. This activity encourages the exploration of personal creativity, teamwork and understanding through what is principally a rather fun, tactile game.

This independent museum is relatively small meaning those with emotional and behavioural difficulties have the space to move around the museum freely while also never being out of sight.

Our members of staff are experienced in caring across a broad spectrum of abilities and learning needs. We want you to have the best possible experience so please let us know how we can help.

With regards to pre-planned group visits, we can tailor their experience at The MAD Museum to their particular needs. Planning visits, resources and risk assessment documentation is available on request.



Location

The museum is located on the first floor, above Lakeland and between Toni & Guy and The Cornish Bakery on Henley Street. It is based on the opposite end of Henley Street from Shakespeare's Birthplace and Windsor Street Car Park and Coach Drop off.

Wheelchair Access

Please refer to following accessibility sections for further information. To summarise, there is wheelchair access throughout this attraction. We have lift facilities at the museum's entrance, disabled toilets and extra reading material if required. There are no restrictions with regards to interacting with the exhibits. All assistance dogs are welcome.

Accessibility at The Museum's Entrance

The MAD Museum's entrance is well lit and there are no steps in this area. Visitors can either use the staircase or utilize the lift to access the museum.

The lift can be found at the far wall of the museum's entrance (white lift door with a silver, pull handle). The lift carries one wheelchair user/ push chair at a time. There is a clear audio announcement in the lift and the buttons are labelled with braille text. The lift will bring the user out into the museum's shop and reception area.

Accessibility in the Museum

Visitors enter the museum on the left of the reception desk and exit through the gate on the right (facing the desk). The museum is situated entirely on one floor; no ramps or steps are present in the museum. Everyone can move through the museum at their own pace and spend as long as they wish in any particular area.

Environment

There is a good contrast between the floor (light grey) and walls (navy blue) in the museum. Clear surfaces such as glass and plastic casing have contrasting markings on them. Clear signage (colour contrasted, large lettering and pictograms) are used throughout the attraction. No natural light is present, spot lights illuminate everything throughout the museum. There are several seats dotted around the museum at appropriate intervals and the museum's cinema room also has seating.

Guide dogs and pets

We welcome guide dogs but pets and other animals are not permitted in The MAD Museum.

PARKING FOR COACHES

WINDSOR STREET COACH DROP-OFF CV37 6NL

This is the closest coach terminal to The MAD Museum. The terminal is provided to drop off visits and return later to pick them up.

Distance to MAD: 2-minute walk

Directions to MAD: From the Coach Terminal, cross the road onto Henley

Street. Walk down this pedestrian road (pass

Shakespeare's Birthplace on your left). Towards the end of the road, on the left, you will find The MAD Museum located between The Cornish Bakery and Toni

& Guy.

THE RIVERSIDE COACH & CAR PARK
At the Leisure Centre. CV37 6YY

Distance to MAD: 10-minute walk


Directions to MAD: From the Riverside Coach Park, turn left and walk

towards the river down Bridgeway. Slight right to Bridgefoot then onto Bridge Street (this is the town's high street). Keep walking up Bridge Street, at the

roundabout cross over onto the pedestrian street called Henley Street. The MAD Museum is a few doors down on the right, between The Cornish Bakery and Toni & Guy.

DISABLED PARKING

Please contact The MAD Museum on 01789 269356 for disabled parking options.



LINKS TO OUR MOST UP-TO-DATE INFORMATION

Safety is of paramount importance to us. We reassess our risk assessment form every month.

To download the latest version, please click on the link below or alternatively, we can email or post the form to you.

RISK ASSESSMENT FORM

View our current Group Booking T&Cs here...

GROUP BOOKING TERMS & CONDITIONS

The MAD Museum
Henley Street, Stratford upon Avon,
Warwickshire. CV37 6PT
Tel: 01926 865839

Email: bookings@themadmuseum.co.uk
Website: www.themadmuseum.co.uk



The MAD Museum Henley Street, Stratford upon Avon, Warwickshire. CV37 6PT Tel: 01926 865839

Email: bookings@themadmuseum.co.uk
Website: www.themadmuseum.co.uk